#### herbmed.skums.ac.ir

# Ethnobotanical survey on antihypertensive medicinal plants in municipality of Ouémé, Southern Benin

Latifou Lagnika<sup>1\*</sup>, Rafatou Adedoyin A. Adjileye<sup>1</sup>, Hounankpon Yedomonhan<sup>2</sup>, Bio Sya K.A. Amadou<sup>1</sup>, Ambaliou Sanni<sup>1</sup>

<sup>1</sup>Laboratoire de Biochimie et Substances Naturelles Bioactives, Unité de Biochimie et Biologie Moléculaire, Faculté des Sciences et Techniques, Université d'Abomey-Calavi, 04 BP 0320, Cotonou, Bénin; <sup>2</sup>Laboratoire de Botanique et Ecologie Végétale, Herbier National, Université d'Abomey-Calavi.

Received: 14/Sep/2016 Accepted: 19/Sep/2016

#### **ABSTRACT**

**Background and aims:** Hypertension is one of the most common causes of cardiovascular and cerebrovascular complications in human which take care requires permanent monitoring and lifelong treatment. Therefore, patients use herbal medicine to manage their disease. This study was conducted to list the medicinal plants used to manage hypertension in municipality of Ouémé, Southern Bénin.

**Methods:** The survey was conducted by oral interviews using a structure questionnaire. These questionnaires were administered to randomly selected vendors, traditional medicine practitioners and person resource. The specimen of each species was deposited at the National Herbarium of the University of Abomey-Calavi and the Relative Frequency Citation was calculated.

**Results:** 77 plants belonging to 46 families were recorded for the treatment of hypertension in department of Ouémé. 37 antihypertensive recipes were identified. Caesalpiniaceae, Annonnaceae, and Rubiaceae were the most represented. *Allium Sativum* was the most used species against hypertension with relative frequency of citation of 0.155 following by *Persea americana* (RFC= 0.134). The most parts used was aerial part (23.08%) followed by the leaves (21.98%). The principal mode of used is decoction (72.35%) and the main mode of administration was the oral route.

**Conclusion:** The survey enables to indicate plants species used to manage hypertension in department of Ouémé. The document resulting from this study is an effective way to preserve knowledge in traditional medicine. However, pharmacological screening of these plant species is very important to check their effectiveness.

Keywords: Hypertension, Medicinal plants, Southern Bénin.

## INTRODUCTION

Cardiovascular diseases are a leading cause of worldwide death. They are responsible for about 17 million deaths per year worldwide, or nearly a third of all deaths. Of this, 9.4 million deaths a year

are imputable to the complications of hypertension which is one of the most common causes of cardiovascular and cerebrovascular complications in human.<sup>1</sup> It is also the major risk factor for

<sup>\*</sup>Corresponding author: Latifou Lagnika. Laboratoire de Biochimie et Substances Naturelles Bioactives, Unité de Biochimie et Biologie Moléculaire, Faculté des Sciences et Techniques, Université d'Abomey-Calavi, 04 BP 0320, Cotonou, Bénin, Tel: 0022997604889, E-mail: llagnika@gmail.com

myocardial infarction, heart failure, stroke, peripheral arterial disease, and chronic kidney disease.<sup>2</sup> Hypertension is a silent and invisible killer, responsible of at least 45% of deaths from heart disease and 51% deaths from cerebro-vascular accidents,.<sup>3</sup> Projections indicate that in 2025, the incidence of hypertension would increase to 24% in developed countries. Thus, there is a gradual increase of this public health problem in developing countries where the traditional diet has been replaced by a called modern diet that does not always follow a healthy lifestyle.

prevalence Africa, the hypertension in 2010 has been estimated to 30.8%. In Benin, epidemiological data show that the prevalence of hypertension increased from 13.6% in 2001 to 20.2% in 2004 and 27.9% in 2008 with varying prevalences according to departments: Ouémé: 38.82%; Mono: 35.76%; Plateau: 32.12%: Couffo: 29.62%: Collines: 28.67%; Donga: 25.80%; Littoral: 25.64%; Alibori: 24.24%; Atlantic: 24.07%; Borgou: 23.44%; Atacora: 23.17% and Zou: 23.00%. Thus, the Department of Ouémé is most affected by the disease with a prevalence of 38.82%.<sup>5</sup> The management of the hypertensive patients requires permanent monitoring lifelong treatment, expensive in hospitals using a combination of several drugs. Also, the accessibility of modern drugs was difficult and the treatment is relatively expensive. These situations lead patients to use medicinal plants for management of the disease. Indeed, the present study was aimed to investigate plant species used as antihypertensive remedies in department of Ouémé in Benin.

#### **METHODS**

**Study area:** Republic of Benin is located in West Africa, between 6°100 and

12°250 of latitudes north and 0°450-3°550 of longitudes East.<sup>6</sup> The current study was carried out in department of Ouémé situated in South-East of Bénin with a total area of 1281 km<sup>2</sup> and 1 096 850 inhabitants in 2013.<sup>7</sup> It is subdivided into nine (09)municipalities: Adiarra. Adjohoun, Aguégués, Akpro-Missérété, Avrankou, Bonou, Dangbo, Porto-Novo, Sèmè-Kpodji. This region predominantly populated by the Goun, Tori and Yoruba.

**Data collection:** The survey was conducted in April 2015 in the department of Ouémé (Figure 1). Before each interview, the consent of informants was obtained and the aims of the study were presented.

Informants were selected randomly among plants vendors in markets, traditional medicine practitioners and persons suffering from hypertension. The method used is direct interviews using a questionnaire. structured questionnaires were administered randomly selected informants. The local name, parts used, method of preparation and posology was collected.

**Plants identification:** Collected species were firstly identified using vernacular name and some documents of the Beninese pharmacopoeia. Then, scientific name was confirmed by the National Herbarium of University of Abomey-Calavi where the specimen of each species was deposited to obtain Voucher numbers.

Collected data were analyzed using the Relative Frequency of Citation (RFC). Importance of each plant species was calculated according to previous study. The RFC was calculated as follows: number of informants who cited the species (n), divided by the total number of informants (N).

$$RFC = \frac{n}{N}$$

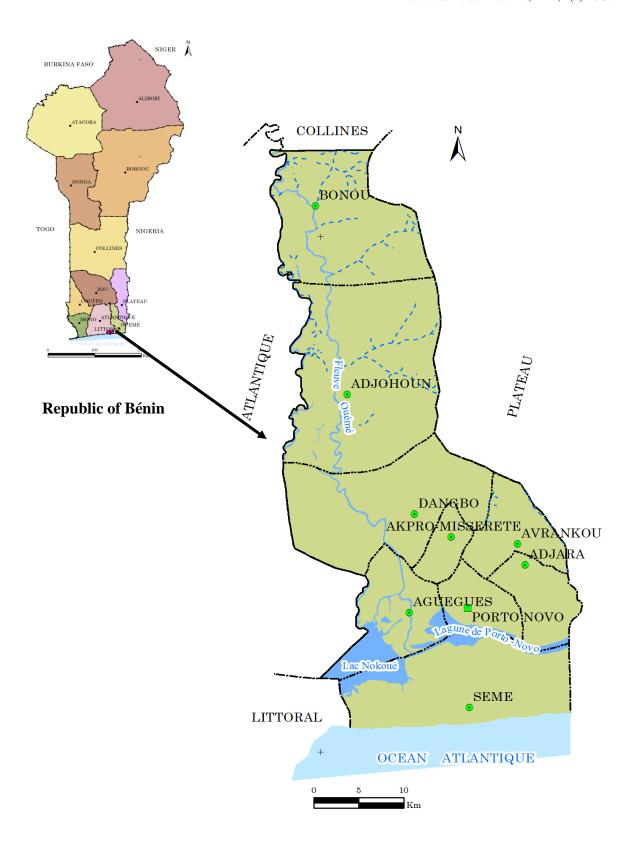


Figure 1: Study area, Department of Ouémé (South of Bénin)

## RESULTS

The documentation was performed on the basis of information collected from knowledgeable local practitioners (healers), herbalists or plants vendors in the markets and person resources or hypertension patients who use medicinal plants. This survey enabled to interview 97 respondents whom constituted to 61 males (62.89%) and 36 females (37.11%). Majority of them were herbalists (42.27 %) following by healer (31.96%). The figure 2 presented the socio-professional status of informants.

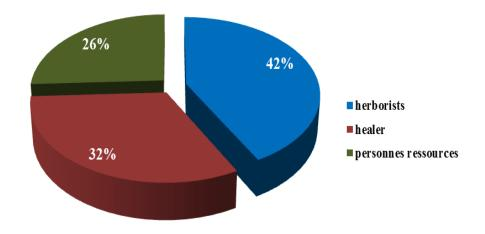


Figure 2: Socio-professional status of informants

This study allowed to record 77 species of plants belongs to 46 families for the treatment of hypertension in the study area (Table 1). Generally, collected species are used in combination.

Thirty-seven (37) herbal recipes were also listed for the management of hypertension in the study area (Table 2). They consist of herbs, trees, shrubs and creepers (Table 3).

Table 1: Medicinal plants used in hypertension management in department of Ouémé

Families	Plant species	Voucher	Local name	Used	Mode of preparation	RFC
		Number		<b>Parts</b>	and administration	
Alliaceae	Allium cepa L.	YH 307/HNB	Ayomassa, Alou-bôssa (g, y)	Pu	Decoction, oral	0,021
	Allium Sativum L.	YH 308/HNB	Ayo (g, y)	Pu	Decoction/Infusion/	0,154
					Maceration, oral	
Amaranthaceae	Pupalia lappacea (L.)	YH 234/HNB	Trèdoagboko, èman agbo (g, y)	EP	Decoction, oral	0,010
	Juss.					
Anacardiaceae	Mangifera indica L.	YH 236/HNB	Manga (g, y)	В	Decoction, oral	0,010
	Lannea barteri	YH 237/HNB	Houmansitékan (g)	В	Decoction, oral	0,010
	(Oliv.)					
	Annona muricata L.	YH 238/HNB	Yiglwe (g)	AP	Decoction, oral	0,031

f: fon; g: goun; y: yoruba; cn: common name; Pu: pulp; EP: entire plant; B: bark; R: root; AP: aerial part;

F: fruit; S: stem; L: leaves; St: stone; S: seeds; F: flowers; RFC: Relative Frequency of Citation.

**Table 1:** Medicinal plants used in hypertension management in department of Ouémé (*continued*)

Families	Plant species	Voucher	Local name	Used	Mode of preparation	RFC
rannies	Tant species	Number	Local name	Parts	and administration	M C
	Monordica myristica	YH 240/HNB	Sassalikou, Shasha-gbakou (g,	F	Maceration, oral	0,010
	(Gaertn.) Dunal		y)			
	Cleistopholis patens	YH 239/HNB	Houzoukou (g)	AP	Decoction, oral	0,010
	(Benth.) Engl. and					
	Diels	VIII 242/IIND	Wall of Elm (a)	DEC	Daniel and Manager	0.002
	Xylopia aethiopica (Dunal) A. Rich.	YH 242/HNB	Kpédjré, Eèrou (g, y)	B, F, S	Decoction/Maceration, oral	0,082
Apocynaceae	Catharanthus roseus (L.) G.	YH 245/HNB	Flawé, Bobo (g, y)	R, AP	Decoction, or al	0,062
Araceae	Anchomanes	YH 247/HNB	Ago do, ishu igo (g, y)	R	Decoction, oral	0,021
	difformis (Blume) Engl.					
Arecaceae	Cocos nucifera L.	YH 248/HNB	Agoukè (g, y)	R	Decoction, oral	0,010
Asclepiadaceae	Secamone afzelii (Schult.) K. Schum.	YH 251/HNB	Zoukoudjou, ayilou (g, y)	EP	Decoction, oral	0,010
	Calotropis procera (Aiton) W. T. Aiton	YH 250/HNB	Amou man, boum boum (g, y)	L	Infusion/Decoction, oral	0,010
Asteraceae	Acanthospermum hispidium DC.	YH 252/HNB	Kponomi, Dagouro (g, y)	EP	Decoction, oral	0,072
Bignoniaceae	Newbouldia laevis (P. Beauv.) Seem	YH 254/HNB	Desléman, akoko (g, y)	B, L, R	Decoction/Maceration, oral	0,052
Boraginaceae	Heliotropium indicum L.	YH 256/HNB	Koklodin, Egbè-akiko (g, y)	EP	Decoction, oral	0,062
Burseraceae	Commiphora Africana (A. Rich.)	YH 257/HNB	Félidjiman, oridji (g, y)	AP	Decoction, oral	0,010
Caesalpiniaceae	Engl.  Caesalpinia bonduc (L.) Roxb.	YH 280/HNB	Adjikou, oman ayo (g, y)	R	Infusion/Maceration, oral	0,041
	Dialium guineense Willd.	YH 284/HNB	Assisoè, anwin (g, y)	B, L	Decoction, oral	0,021
	Senna obtusifolia (L.) H.S. Irwin and Barneby	YH 286/HNB	Kpahou, abrangbé (g, y)	AP	Decoction, oral	0,010
	Senna occidentalis (L.) Link	YH 287/HNB	Senawan, ajangulu (g, y)	AP	Decoction, oral	0,010
	Senna podocarpa (Guill. and Perr.) Lock	YH 288/HNB	Amassou, Assen (g, y)	AP	Decoction, oral	0,010
	Senna siamea (Lam.) H. S. Irwin and	YH 289/HNB	Kenu ma (g)	AP	Decoction, oral	0,052
	Barneby Erythrophleum suaveolens (Guill. and Perr.) Brenan	YH 285/HNB	Obo (y)	В	Powder, oral	0,010
Caricaceae	Carica papaya L.	YH 261/HNB	Gbègpè, igbèkpè (g, y)	L, F	Decoction, oral	0,021

**Table 1:** Medicinal plants used in hypertension management in department of Ouémé (*continued*)

Families	Plant species	Voucher Number	Local name	Used Parts	Mode of preparation and administration	RFC
Celtidaceae	Trema orientalis (L.) Blume	YH 262/HNB	Koklodotin, éwé afè (g, y)	AP	Decoction, oral	0,010
Clusiaceae	Garcinia Kola Hekel	YH 263/HNB	Ahowé, Orogbo (g, y)	F	Decoction/Maceratio, oral	0,021
Cucurbitaceae	Momordica balsamina L.	YH 266/HNB	Aslosikan, kplayi (g, y)	EP	Decoction/Maceration, oral	0,010
Dichapetalaceae	Dichapetalum madagascariense Poir.	YH 267/HNB	Gbaglo (g)	L	Decoction, oral	0,010
Dracaenaceae	Sansevieria liberica Hort. Ex Gerome and Labory	YH 233/HNB	Kpoyan, oja koriko (g, y)	R	Decoction, oral	0,031
Euphorbiaceae	Croton gratissimus Burch.	YH 269/HNB	Djélélé, Adjèofolé (g, y)	AP	Decoction, oral	0,010
	Phyllanthus amarus Schumach. and Thonn.	YH 273/HNB	Hlinwé/Eyin olou-bé (g, y)	EP	Decoction, oral	0,052
	Jatropha curcas L.	YH 271/HNB	Gbagidi kpotin, akporo (g, y)	L	Decoction, oral	0,010
Flacourtiaceae	Oncoba spinosa Forssk.	YH 275/HNB	Kakandika (y)	L	Maceration, oral	0,010
Icacinaceae	Raphiostylis beninensis (Hook. F. ex Planch.)	YH 276/HNB	Kplakplakan, itapara (f, y)	AP	Decoction, oral	0,010
Lamiaceae	Ocimum americanum L. Syn.: O. canum Sims	YH 277/HNB	Kessou kessou, Efirin ocho (g, y)	EP	Decoction, oral	0,041
	Ocimum gratissium L.	YH 278/HNB	Chamandidoé, Efirin (g, y)	AP	Decoction/Infusion/M a-ceration, oral	0,031
Lauraceae	Laurus nobilis	nd	Feuilles de laurier (cn)	L	Infusion, oral	0,010
	Persea americana Mill.	YH 279/HNB	Avoka (f)	B, L,	Decoction, oral	0,134
Lythraceae	Lawsonia inermis L.	YH 309/HNB	Laritin,Lali (g, y)	AP	Decoction, oral	0,010
Malvaceae	Gossypium barbadense L.	YH 310/HNB	Sékanfoun (g, y)	AP	Decoction, oral	0,021
Marantaceae	Thalia geniculata L.	YH 312/HNB	Afléma (g, f)	L	Decoction, oral	0,021
Melastomatacea e	Heterotis rotundifolia (Sm.) JacqFél.	YH 313/HNB	Hêhê, Ewé eti ékouté (g, y)	AP	Decoction, oral	0,021
Meliaceae	Khaya senegalensis (Desr.) A. Juss.	YH 315/HNB	Agawu, oganwo (g, y)	В	Decoction, Maceration Powder, oral/massage	0,041
Mimosaceae	Parkia biglobosa (Jacq.) R. Br. Ex Benth.	YH 299/HNB	Ahwa, Irou (g, y)	B, R, S	Maceration, oral	0,041
	Schrankia leptocarpa DC.	YH 301/HNB	Ahossiboassa, Kpadiman (g, y)	AP	Decoction, oral	0,072

**Table 1:** Medicinal plants used in hypertension management in department of Ouémé (*continued*)

Families	Plant species	Voucher Number	Local name	Used Parts	Mode of preparation and administration	RFC
Moraceae	Ficus sur Forssk., Syn.: F. capensis Thunb.	YH 317/HNB	Voliman, Okpoto (g, y)	L	Decoction, oral	0,010
Moringaceae	Ficus polita Vahl Moringa oleifera Lam.	YH 316/HNB YH 318/HNB	Kplongbassa, Okpokpo (g, y) Kpatiman/ Ewé ayère (g, y)	L L, AP, S	Decoction, oral Decoction/Maceration/ Infusion/Powder, oral	0,010 0,082
Myrtaceae	Eucalyptus torrelliana F. Muell.	YH 319/HNB	Eucalyptus (cn)	L L	Decoction, oral	0,010
	Syzygium aromaticum (L.) Merr. and Perry	YH 320/HNB	Atikèngbadota, Yére-éyibo (g, y)	F	Maceration, oral	0,031
Papilionoideae	Baphia nitida Lodd. Pterocarpus erinaceus Poir	YH 304/HNB YH 306/HNB	Sokpakpè, irosun (f, y) Kosso, osun dudu (g, y)	AP R	Decoction, oral Decoction, oral	0,010 0,041
Phytolacaceae Piperaceae	Petiveria alliacea L. Piper guineense Schumach. and Thonn.	YH 323/HNB YH 324/HNB	Zoroman, Ewé iso (g, y) Lènkoun, Iyéré (g, y)	AP S	Decoction, oral Maceration, oral	0,010 0,021
Plumbaginaceae	Plumbago zeylanica L.	YH 325/HNB	Adagla (g, y)	AP	Maceration, oral	0,010
Poaceae	Cymbopognon citratus (DC.) Stapf	YH 326/HNB	Timan (g)	L	Decoction/Maceration, oral	0,010
Rubiaceae	Zea mays L. Spermacoce verticillata L.	YH 327/HNB YH 336/HNB	Gbadé, igbado (g, y) Akoligweasu, akoirawo ilè (g, y)	F EP	Decoction, oral Decoction, oral	0,010 0,010
	Gardenia ternifolia Schumach. and Thonn.	YH 332/HNB	Adakpla (g)	AP	Decoction, oral	0,010
	Chassalia kolly (Schumach.) Hepper	YH 330/HNB	Atinjè, àkpa ara (g, y)	R	Decoction, oral	0,010
	Sarcocephalus latifolius (Sm.) E. A. Bruce	YH 335/HNB	Ko, ègbèsi (g, y)	R	Decoction, oral	0,031
Rutaceae	Zanthoxylum zanthoxyloides (Lam.) Zeper. and Timler	YH 341/HNB	Oxètin, igi ata (g, y)	R	Decoction/Maceration, oral	0,021
	Citrus sinensis Osbeck	YH 338/HNB	Yovozèn, ossan (g, y)	F	Decoction, oral	0,010
	Citrus aurantifolia (Christm. and Panzer) Swingle	YH 337/HNB	Klé, osan orombo (g, y)	F	Maceration, oral	0,082
	Clausena anisata (Willd.) Hook. f. ex Benth.	YH 339/HNB	Gbossou zohwèn (f)	L	Decoction, oral	0,010

**Table 1:** Medicinal plants used in hypertension management in department of Ouémé (*continued*)

Families	Plant species	Voucher	Local name	Used	Mode of preparation	RFC
		Number		Parts	and administration	
Sapotaceae	Vitellaria paradoxa C.	YH 342/HNB	Tagan, èmi gidi (g, y)	В	Decoction, oral	0,021
	F. Gaertn.					
Sterculiaceae	Cola millenii K. Schum.	YH 344/HNB	Alovi aton (y)	L	Decoction, oral	0,010
	Waltheria indica L.	YH 346/HNB	Adassounsoun-ma, okoro	R	Decoction, oral	0,010
			oman (g, y)			
Strelitziaceae	Ravenala	YH 347/HNB	Arbre du voyayeur (cn)	L	Decoction, oral	0,010
	madagascariensis J. F.					
	Gmel.					
Tiliaceae	Triumfetta rhomboidea	YH 348/HNB	Adjamantou (g)	R	Maceration, oral	0,010
	Jacq.					
Verbenaceae	Gmelina arborea Roxb	YH 349/HNB	Fofitin (f)	L	Decoction, oral	0,010
Zingiberaceae	Aframomum melegueta	YH 353/HNB	Atakou, Ataarè (g, y)	F	Decoction/Infusion/	0,021
	(Roscoe) K. Schum				Maceration, oral	
	Costus afer Ker Gawl.	YH 354/HNB	Trétrégougou, tétérégoun	L	Decoction, oral	0,021
			(g, y)			
	Zingiber officinale	YH 355/HNB	Doté, atalè (g, y)	R	Decoction, oral	0,010
	Roscoe					

Table 2: Herbal recipes for hypertension treatment in department of Ouémé

Recipes (combinations of plant species)	Methods of preparation	
Spermacoce verticillata, Xylopiaa ethiopica	Decoction	
Persea americana, Allium Sativum	Maceration with alcohol	
Piper guineense, Allium Sativum, Citrus aurantifolia	Maceration	
Persea americana, Citrus sinensis	Decoction	
Vitellaria paradoxa, Dialium guineense	Decoction	
Phyllantus amarus, Ocimum americanum, Catharantus roseus	Decoction	
Pterocarpus erinaceus, Xylopia aethiopica, Heliotropium indicum	Decoction	
Phyllantus amarus, Ocimum americanum	Decoction	
Sansevieria Liberia, Anchomanes difformis, Chassaliakolly, Newbouldia laevis,	Decoction	
Rhopalostylis beniensis, Cleistopholis patens, Pterocarpus erinaceus, Xylopia aethiopica		

 Table 2: Herbal recipes for hypertension treatment in department of Ouémé (Continued)

Recipes (combinations of plant species)	Methods of preparation		
Persea americana, Acanthospermum hispidium	Decoction		
Dalium guineense, Senna siamea, Costus afer, Cymbopogon citratus, Thalia geniculata,	Decoction		
Cola millenii, Heterotis rotundifolia, Sarcocephalus latifolia			
Kaya senegalensis, Pterocarpus erinaceus	Decoction		
Senna siamea, sansevieria liberica, Acanthospermum hispidium, Catharanthus roseus,	Decoction		
Heterotis rotundifolia, Persea americana			
Commiphora Africana, Schrankia leptocarpa, Heliotropium indicum, Persea	Decoction		
Americana, Annona muricata, Ocimum americanum, Senna podocarpa, Phyllantus			
amarus, Catharanthus roseus			
Schrankia leptocarpa, Acanthospermum hispidium, Citrus aurantifolia	Decoction		
Allium Sativum, Citrus aurantifolia	Macerationwith water		
Secamone afzelii, Ocimum americanum, Trema orientalis, Garcinia Kola	Decoction		
Pupalia lappacea; Citrus aurantifolia	Decoction		
Anchomanes difformis, Sansevieria liberia, Catharantus roseus, Gardenia ternifolia,	Decoction		
heterotis rotundifolia			
Vitellaria paradoxum, Pterocarpus erinaceus, Kaya senegalensis, Sarcocephalus	Decoction		
latifolia			
Cocos nucifera, Uvaria chamae, Sarcocephalus latifolia, Mangifera indica	Decoction		
Triumfetta rhomboidea, Allium Sativum	Maceration		
Oncoba spinosa, Eugenia aromatic, Piper guineense, Aframomum melegueta	Maceration with water and urine of oxen		
Ocimumgratissium, Aframomum melegueta	Infusion with water		
Kaya senegalensis, Allium Sativum, Citrus aurantifolia	Maceration with lemon		
Persea Americana, Heliotropium indicum, Annona muricata, Catharantus roseus,	Decoction		
Moringa oleifera, Commiphora africana, Ocimum americanum			
Allium Sativum, Zanthoxylum zanthoxyloides, Eugenia aromatic ,Monordica	Macerationwithalcohol		
myristica,Xylopia aethiopica			
Annona muricata, Persea Americana, Thalia geniculata, jatrophacurcas	Decoction		
Newbouldia laevis (bark and roots)	Maceration		
Zanthoxylum zanthoxyloides, Xylopia aethiopica	Decoction		
Ocimum gratissium, Clausena anisata	Decoction		
Cleistopholis patens, Costus afer	Decoction		
Allium Sativum, Xylopia aethiopica, Eugenia aromatic, Garcinia Kola	Maceration		
Carica papaya, Citrus aurantifolia	Maceration		
Xylopia aethiopica, Zingiber officinale	Maceration with alcohol		
Phyllantus amarus, Xylopia aethiopica	Decoction		

**Table 3:** Distribution of the growth forms of species

Species	Numbers	Percentages (%)		
Herbs	29	37.66		
Trees	24	31.17		
Shrubs	23	29.87		
Creepers	01	1.3		
Total	77	100		

Information regarding their family, botanical name, voucher number, vernacular name, part used, mode of used and their relative frequency of citation are listed and presented in Table 1. Caesalpiniaceae constituted the most represented family with seven species of plant, followed by Annonaceae, Rubiaceae and Rutaceae with four plant species each (Figure 3). During the investigation, some already packaged traditional medicines have been also identified. However, their composition has not been indicated (Figure 4).

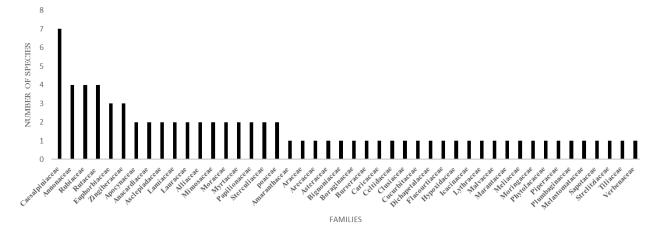


Figure 3: Distribution of reported plants among family



Figure 4: Samples of traditional drugs used to treat hypertension

Whole plant as well as aerial part, leave, stem, root, bark, fruit, flower, stone and seed were used for treatment of hypertension. Aerial part (23.08%) was the most used in the preparation of herbal remedies followed successively by leaves (21.98%), root (16.48%), bark, whole

plant and fruit (8.79%), seed, pulp and the stem, stone and flower (1.1%). The most common method of preparation is decoction (72.35%). Sometimes, the recipes were prepared using maceration, infusion or powder (Figure 5). The main mode of administration was the oral route.

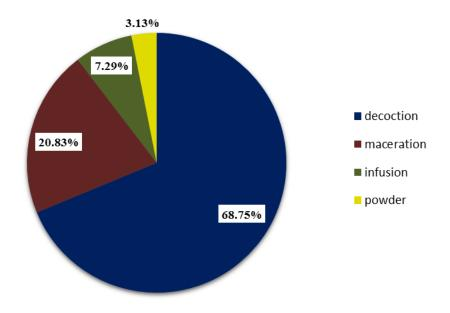


Figure 5: Methods of preparation of remedies in the management of hypertension

Allium Sativum was the most cited species used for the treatment hypertension with Relative Frequency of Citation (RFC) of 0.155. It was following by Persea americana (RFC= 0.134), Xylopia aethiopica. Moringa oleifera. Citrus (RFC = 0.082),aurantifolia Schrankia leptocarpa, Acanthospermum hispidium, Catharantus roseus, Heliotropium indicum, Newbouldia laevis (0.072-0.062). The RFC of other plants ranged from 0.052 to 0.012. Number of citation and RFC were presented in Table 4.

## DISCUSSION

The aim of the present study was to document plants used in the management of hypertension in Ouémé department.

the most Hypertension is one of common causes of cardiovascular and cerebrovascular complications in human.<sup>1</sup> Hypertension was for a long time considered as a disease affecting only people in developed countries. Nowadays. it represents a public health problem for Africa.<sup>11</sup> developing countries in Hypertension is a silent and invisible killer which takes care had to be the priority of health responsibility staff.<sup>3</sup> In spite of advance synthesis drug of improvement of modern medicine, herbal medicine remains in force to treat many diseases such arterial hypertension.<sup>12</sup>

In this study, informants are predominantly men. The large number of men, herbalists and healers informants in our study could be explained by the mode of

transmission of knowledge. Indeed, traditional knowledge is transmitted orally from generation to generation. Also, men are much preferred as it is believed that they better keep the family secrets than women. Previous study also showed that inheritance was the major source of knowledge all tradi-practitioners acquisition of (herb-seller and herborists). 10,13,14

Our results also showed that herbal recipes were mainly used by traditional medical practitioners in Department of Ouémé to manage hypertension. Thirty seven (37) recipes were registered for hypertension management and these were administered usually orally. significant proportion of recipes recognized by several authors. A total of 77 species belonging to 43 families are used for the treatment of hypertension in study area. Caesalpiniaceae, Annonaceae, Rubiaceae, Rutaceae Euphorbiaceae and Zingiberaceae were the most represented. americana, Allium Sativum. Persea Xylopia aethiopica were the most cited species in antihypertensive recipes. Similar results were already been recorded in several studies.<sup>13</sup> Previous study reported hypertension as one of the major diseases in an ethnobotanical survey in Akwa Ibom State in south east Nigeria. This study listed Persea americana, Allium sativum and Zingiber officinale as prominent plants in its treatment. 15 A same kind of study in Central Region of republic of Togo also showed that Allium Sativum, Persea americana, Parkia biglobosa, Khaya senegalensis were the most privileged species used to treat hypertension.<sup>14</sup> This similarity could be explained by the proximity to the study area with Nigeria and Togo. Our results showed that several parts of plant species have been used for treatment of hypertension and the most parts used were the aeriel part followed by leaves. This result could be explained by ease of access of these parts. Gbolade reported that the leave were the major morphological part used in preparing the hypertension recipes in Edo State in

Nigeria. 13 The principal mode preparation of antihypertensive recipes was the decoction. Sometimes, recipes were prepared as maceration, infusion or powder. The main mode of administration was the oral route. Our findings are consistent with previous results. 11-13 The widespread use of certain plants in several countries (Benin, Nigeria, Togo, Burkina Faso, ...) could justify their antihypertensive activity. However, it would be important to give special attention to the confirmation of their antihypertensive activity but also to check their toxicity. This is the follow-up to this investigation in our laboratory.

# **CONCLUSION**

Overall, this survey shows that a large number of medicinal plants are used in department of Ouémé in Bénin to manage hypertension. The collected data provide an effective means of preservation of traditional knowledge in the management of hypertension by medicinal plants. These data provide a new basis of new research topics on hypertension.

#### CONFLICT OF INTERESTS

The authors declare that there is no conflict of interests.

## **ACKNOWLEDGEMENTS**

The authors thank all informants for their active participation.

#### REFERENCES

- 1. World Health Organization. Panorama mondial de l'hypertension: A silent killer responsible for a global public health crisis: World Health Organization; 2013.
- 2. Baradaran A, Nasri H, Rafieian-Kopaei M. Oxidative stress and hypertension: Possibility of hypertension therapy with antioxidants. J Res Med Sci. 2014; 19(4): 358-67.
- 3. Mensah J, Okoli R, Turay A, Ogie-Odia E. Phytochemical analysis of medicinal plants used for the management of

- hypertension by Esan people of Edo state, Nigeria. Ethnobot Leaflets. 2009; 13: 1273-87.
- 4. Adjagba M, Awede B, Nondichao K, Lagnika L, Osseni R, Darboux R, et al. Antihypertensive activity of different fractions of Tridax procumbens crude aqueous extract in wistar rats. J Phys Pharm Adv. 2015; 5(9): 713-9.
- 5. Houinato DS, Gbary AR, Houehanou YC, Djrolo F, Amoussou M, Segnon-Agueh J, et al. Prevalence of hypertension and associated risk factors in Benin. Rev Epidemiol Sante Publique. 2012; 60(2): 95-102.
- 6. Gbaguidi A, Dansi A, Loko L, Dansi M, Sanni A. Diversity and agronomic performances of the cowpea (Vigna unguiculata Walp.) landraces in Southern Benin. Int Res J Agric Sci Soil Sci. 2013; 3(4): 121-33.
- 7. Institut National de la Statistique et de l'Analyse Economique (INSAE): Résultats provisoires du quatrième Recensement Général de la Population et de l'Habitation (RGPH4). Bénin; 2013: 8.
- 8. Adjanohoun ÉJ. Contribution aux études ethnobotaniques et floristiques en République Populaire du Bénin: Agence de coopération culturelle et technique; 1989.
- 9. Akoègninou A, Van der Burg W, Van der Maesen L. Flore analytique du Bénin; 2006.

- 10. Yetein MH, Houessou LG, Lougbegnon TO, Teka O, Tente B. Ethnobotanical study of medicinal plants used for the treatment of malaria in plateau of Allada, Benin (West Africa). J Ethnopharmacol. 2013; 146(1): 154-63.
- 11. Madingou NK, Souza A, Lamidi M, Mengome L, Mba CEM, Bayissi B, et al. Study of medicinal plants used in the management of cardiovascular diseases at Libreville (Gabon): An ethno pharmacological approach. Int J Pharma Sci Res. 2012; 3(1): 111-9.
- 12. Daoudi A, Bammou M, Zarkani S, Slimani I, Ibijbijen J, Nassiri L. Ethnobotanical study of medicinal flora in rural municipality of *Aguelmous*. Phytotherapie. 2016; 14(4): 220-228.
- 13. Gbolade A. Ethnobotanical study of plants used in treating hypertension in Edo State of Nigeria. J Ethnopharmacol. 2012; 144(1): 1-10.
- 14. Karou SD, Tchacondo T, Djikpo Tchibozo MA, Abdoul-Rahaman S, Anani K, Koudouvo K, et al. Ethnobotanical study of medicinal plants used in the management of diabetes mellitus and hypertension in the Central Region of Togo. Pharm Biol. 2011; 49(12): 1286-97.
- 15. Ajibesin KK, Ekpo BA, Bala DN, Essien EE, Adesanya SA. Ethnobotanical survey of Akwa Ibom State of Nigeria. J Ethnopharmacol. 2008; 115(3): 387-408.

**How to cite the article:** Lagnika L, A. Adjileye RA, Yedomonhan H, K.A. Amadou BS, Sanni A. Ethnobotanical survey on antihypertensive medicinal plants in municipality of Ouémé, Southern Benin. Adv Herb Med. 2017; 3(3): 20-32.